EV Fuse 10.3 x 38 mm, 800 VDC, up to 50 A







Screw-on mounting

PCB terminals

Screw-on mounting (Axial)

800 VDC · Quick-Acting F

See below:

Approvals and Compliances

Description

- High breaking capacity up to 20 kA @ 800 VDC
- Manifold mounting versions

Unique Selling Proposition

- Designed for electric vehicles (EV Car)
- Very high rated current up to 50 A

Applications

- Battery Management System
- On-Board Battery Charger
- DC/DC Converters
- Air-Conditioning Compressor
- PTC Heater

References

Version for Fuse Clip on request

Weblinks

pdf data sheet, html datasheet, General Product Information, Distributor-Stock-Check, Detailed request for product

Tec	hnica	l Data
Rate	d Volta	age

Rated Voltage	750 - 800 VDC
Rated current	10 - 50 A
Breaking Capacity	20kA
Characteristic	Quick-Acting F
Mounting	PCB/THT, Screw
Admissible Ambient Temp.	-40 °C to 125 °C
Material: Tube	Ceramics
Material: Endcaps	Copper Alloy
Unit Weight	13.6 g
Storage Conditions	0°C to 40°C, max. 70% r.h.
Product Marking	Street in the street is a street in the s

Reflow, Wave Soldering Profile
JESD22-B102E, Method 1
JEDEC J-STD-020, Method B
235 °C / 2 sec acc. to IEC 60068-2-20,
Test Ta, method 1
260°C / 5 sec acc. to IEC 60068-2-20,
Test Tb, method 1A
MIL-STD-202, Method 108
1000h @ 0.7 x ln @ 125°C
MIL-STD-202, Method 213 Condition C
MIL-STD-202, Method 215
MIL-STD-202, Method 211A

Approvals and Compliances

Detailed information on product approvals, code requirements, usage instructions and detailed test conditions can be looked up in Details about Approvals

SCHURTER products are designed for use in industrial environments. They have approvals from independent testing bodies according to national and international standards. Products with specific characteristics and requirements such as required in the automotive sector according to IATF 16949, medical technology according to ISO 13485 or in the aerospace industry can be offered exclusively with customer-specific, individual agreements by SCHURTER.

Approvals

The approval mark is used by the testing authorities to certify compliance with the safety requirements placed on electronic products. Approval Reference Type: AMO 10.3x38

Approval Logo Certificates **Certification Body** Description

UL Approvals UR File Number: E184831





Application standards

Application standards where the product can be used

Organization	Design	Standard	Description
<u>IEC</u>	Suitable for applications acc.	IEC/UL 62368-1	Audio/video, information and communication technology equipment - Part 1: Safety requirements

Compliances

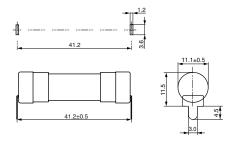
The product complies with following Guide Lines

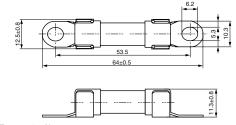
Identification	Details	Initiator	Description
C€	CE declaration of conformity	SCHURTER AG	The CE marking declares that the product complies with the applicable requirements laid down in the harmonisation of Community legislation on its affixing in accordance with EU Regulation 765/2008.
UK CA	UKCA declaration of conformity	SCHURTER AG	The UKCA marking declares that the product complies with the applicable requirements laid down in the British Amendment of Regulation (EC) 765/2008.
ROHS	RoHS	SCHURTER AG	Directive RoHS 2011/65/EU, Amendment (EU) 2015/863
©	China RoHS	SCHURTER AG	The law SJ / T 11363-2006 (China RoHS) has been in force since 1 March 2007. It is similar to the EU directive RoHS.
REACH	REACH	SCHURTER AG	On 1 June 2007, Regulation (EC) No 1907/2006 on the Registration, Evaluation, Authorization and Restriction of Chemicals 1 (abbreviated as "REACH") entered into force.

Dimension [mm]

PCB terminals

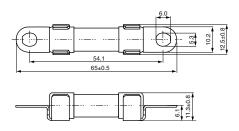
-d 38 mm Screw-on mounting





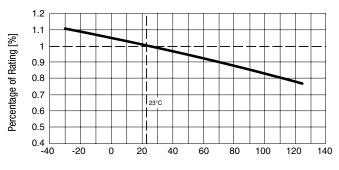
Mounting Torque: 3-5Nm M5 screw shall be applied

Screw-on mounting (Axial)



Mounting Torque: 3-5Nm M5 screw shall be applied

Derating Curves

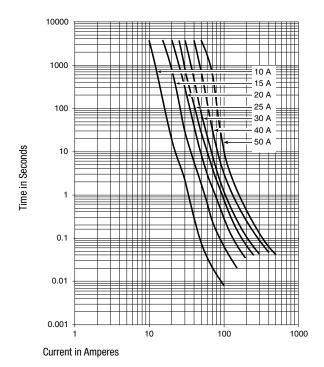


Ambient Temperature [°C]

Pre-Arcing Time

Rated Current In	1.13 x In min.	1.35 x In max.	2.0 x In min.	2.0 x In max.	3.0 x In min.	3.0 x In max.	5.0 x In min.	5.0 x In max.
10 A - 50 A	60 min	60 min	500 ms	100 s	100 ms	15 s	30 ms	1 s

Time-Current-Curves



Variants

Rated Current [A]	Mounting	Rated Voltage [VDC]	Breaking Capacity	Voltage Drop 1.0 I _n max. [mV]	Power Dissipation 1.0 I _n typ. [mW]	Melting I ² t 10.0 I _n typ. [A ² s]	c 91 2°us	Order Number
10	Screw	800	1)	260	2000	76	•	3-151-005
15	Screw	800	1)	200	2300	478	•	3-151-006
20	Screw	800	1)	175	2500	1510	•	3-151-007
25	Screw	800	1)	165	3000	2492	•	3-151-008
30	Screw	800	1)	175	3600	3892	•	3-151-009
40	Screw	750	2)	165	4800	7112	•	3-151-010
50	Screw	750	2)	200	6700	10012	•	3-151-011
10	Screw (Axial)	800	1)	260	2000	76	•	3-151-012

Rated Current [A]	Mounting	Rated Voltage [VDC]	Breaking Capacity	Voltage Drop 1.0 I _n max. [mV]	Power Dissipation 1.0 I _n typ. [mW]	Melting I ² t 10.0 I _n typ. [A ² s]	c 711 us	Order Number
							0.2.	
15	Screw (Axial)	800	1)	200	2300	478	•	3-151-013
20	Screw (Axial)	800	1)	175	2600	1510	•	3-151-014
25	Screw (Axial)	800	1)	165	3000	2492	•	3-151-015
30	Screw (Axial)	800	1)	175	3700	3892	•	3-151-016
40	Screw (Axial)	750	2)	165	4900	7112	•	3-151-017
50	Screw (Axial)	750	2)	200	6800	10012	•	3-151-018
10	PCB	800	1)	260	2000	76	•	3-151-019
15	PCB	800	1)	200	2300	478	•	3-151-020
20	PCB	800	1)	175	2600	1510	•	3-151-021
25	PCB	800	1)	165	3000	2492	•	3-151-022
30	PCB	800	1)	175	3900	3892	•	3-151-023
40	PCB	750	2)	165	5200	7112	•	3-151-024
50	PCB	750	2)	200	7600	10012	•	3-151-025

Availability for all products can be searched real-time: https://www.schurter.com/en/info-center/support-tools/stock-check-distributors

1) UL: 20 kA @ 800 VDC with L/R < 1 ms2) UL: 20 kA @ 750 VDC with L/R < 1 ms

Packaging Unit

Bulk (100 pcs.)



Singel 3 | B-2550 Kontich | Belgium | Tel.+32(0)3 458 30 33 info@alcom.be | www.alcom.be e l e c t r o n i c s Rivium 1e straat 52 | 2909 LE Capelle aan den Ussel | The Netherlands A STELIAU TECHNOLOGY COMPANY Tel.+31(0)10 288 25 00 | info@alcom.nl | www.alcom.nl