









F SERIES

FACILITY/SHIELDED ROOM POWER LINE FILTERS (SINGLE AND DUAL LINE)

FEATURES

- » Attenuation (insertion loss) is 100dB @14KHz
- » Filter insertion loss will extend to 40 GHz when
- » Filters supplied with two separate removable
- » Designed to meet MIL-PRF-15733 and MIL-
- » Safety approved to UL 1283, and CSA C22.2
- » Bleeder resistors are built into each filter line
- » Designed to operate continuously at rated
- >> <1% Voltage drop across each filter line at</p>



SPECIFICATIONS

OPERATING FREQUENCY ATTENUATION (INSERTION LOSS) MAX. OPERATING VOLTAGE

50/60 HZ 100 DB @14 KHZ TO 40 GHZ 120/208VAC & 277/480 VAC (345/600VAC FOR SPECIFIC MODELS)

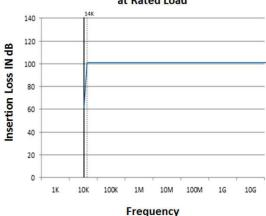
OPERATING TEMPERATURE: TERMINALS (-T)

-40°CTO +85°C THREADED STUDS. COMPRESSION LUGS. **CONNECTION PLATES**

MATERIAL/FINISH

CRS with gray enamel paint over conductive plating (no paint on mounting surface) or stainless steel.

F Series Insertion Loss per MIL-STD-220 at Rated Load



TYPICAL APPLICATIONS Secure Facilities

- Strategic Command Centers
- Foreign Embassies
- Shielded Rooms
- **EMI Test Labs**
- Radio Astrophysics Research Labs









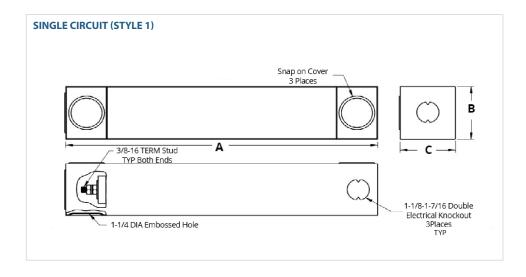


F SERIES

FACILITY/SHIELDED ROOM CABINET STYLE POWER LINE FILTERS (MULTI-LINE)

MODEL NO.	RATED CURRENT (A)	VOLTAGE (VAC)	DIMENSIONS (MM)			CTVI F
			(A)	В	С	STYLE
F-0020-1	20	277	19.38 (492.25)	3.63 (92.20)	3.56 (90.42)	1
F-0030-1	30	277	20.13 (511.30)	3.63 (92.20)	3.56 (90.42)	1
F-0050-1	50	277	26.50 (673.10)	3.63 (92.20)	3.56 (90.42)	1
F-0075-1	75	277	26.50 (673.10)	3.63 (92.20)	3.56 (90.42)	1
F-0100-1	100	277	28.88 (733.55)	4.00 (101.60)	4.00 (101.60)	1
F-0200-1	200	277	48.00 (1219.20)	8.00 (203.20)	8.00 (203.20)	1
F-0400-1	400	345	48.00 (1219.20)	8.00 (203.20)	10.50 (266.70)	1
F-0020-2	2x20	277/480	19.37 (491.94)	7.12 (180.79)	3.56 (90.42)	2
F-0030-2	2x30	277/480	20.13 (511.30)	7.13 (181.10)	3.56 (90.42)	2
F-0050-2	2x50	277/480	26.50 (673.10)	7.13 (181.10)	3.56 (90.42)	2
F-0075-2	2x75	277/480	26.50 (673.10)	7.13 (181.10)	3.56 (90.42)	2
F-0100-2	2x100	277/480	28.88 (733.55)	8.00 (203.20)	4.00 (101.60)	2

F MECHANICAL OUTLINE







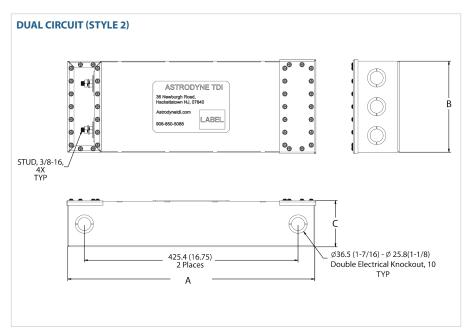






F SERIES

FACILITY/SHIELDED ROOM CABINET STYLE POWER LINE FILTERS (MULTI-LINE)



Note:

- 1. For custom specifications or modified versions of above products, please contact our product support team.
- 2. Dimensions shown above are for reference purposes only.



Singel 3 | B-2550 Kontich | Belgium | Tel. +32 (0)3 458 30 33 info@alcom.be | www.alcom.be Rivium 1e straat 52 | 2909 LE Capelle aan den IJssel | The Netherlands Tel. +31 (0)10 288 25 00 | info@alcom.nl | www.alcom.nl