



Connectors product overview





Editorial

Good connections have a name: ept



Claus Guglhör

Bernhard Guglhör

Thomas Guglhör

ept designs, produces and distributes electronic connectors for high quality applications. Founded by Bernhard Guglhör over 45 years ago, we are proud to remain an independent and family owned company. Today, we employ about 1,200 people at six locations worldwide.

Over decades we have built trusting and successful partnerships with our customers, who are our primary focus. Our products and core competencies are used in high-level applications.

With our motto "Precision with Passion" ept stands for the highest quality and reliability under the personal and individual touch of dedicated employees.

We are looking forward to working with you. Your ept-Team

Your ept-Tean



Contents

Here you will find everything.

Zero8	6
Colibri ® - COM Express ®	8
One27 ® - 1.27 mm SMT	10
DIN 41612	12
EC.8	14
flexilink b-t-b	16
flexilink jumper	17
VarPol pin header and socket connectors	18
PC/104, PC/104-Plus	
Advanced TCA ®	20
MicroTCA ®	21
hm2.0	22
Velox ®	23
Power supplies	24
Assembly machines & tools	25
Customized connectors	26



Symbols

Definitions

Mating Configurations



Parallel



Perpendicular



Horizontal



Edge Card



Type of Termination



SMT



Press-fit



Through-Hole



Wire Wrap

Application



High Density



EMC



Power



Rugged



HighSpeed



Variability





Zero8

0.8 mm SMT for Board-to-Board Applications

Key Features

Types see overview

Pitch 0.8 mm

Termination technology SMT

Data transfer rate up to 16 Gbps

Durability 500 mating cycles

Operational current max. 1.7 A at 20°C (52 pins)

Approvals UL, RoHS compliant


Applications

Board-to-Board (mezzanine) from 6 mm up to 21 mm Parallel and perpendicular connection Shielded and unshielded versions




- Versatile through different types, contact numbers and board-to-board distances
- Small through dense pitch
- Shielding for better EMC properties
- HighSpeed up to 16 Gbps





Overview Zero8					
Туре			Height	Number of pins	Mating configuration
	Plug Socket low-profile	shielded	1.15 mm 4.85 mm	12 80	Parallel Perpendicular
	Plug Socket mid-profile	shielded	2.65 mm 7.85 mm	12 80	Parallel Perpendicular
	Plug Socket (coming soon) high-profile	shielded	7.15 mm 10.85 mm	12 80	Parallel Perpendicular
	Plug x-high	shielded	8.65 mm	12 80	Parallel Perpendicular
American	Plug Socket angled	shielded	2	12 80	Horizontal Perpendicular
	Plug Socket low-profile	unshielded	1.15 mm 4.85 mm	12 80	Parallel Perpendicular
	Plug Socket mid-profile	unshielded	2.65 mm 7.85 mm	12 80	Parallel Perpendicular
	Plug Socket (coming soon) high-profile	unshielded	7.15 mm 10.85 mm	12 80	Parallel Perpendicular
	Plug x-high	unshielded	8.65 mm	12 80	Parallel Perpendicular
	Plug Socket angled	unshielded		12 80	Horizontal Perpendicular





HighSpeed Connectors for COM Express®

Key Features

Types Receptacle (COM Module)

Plug 8 mm

Plug 5 mm (Carrier Board)

Number of contacts 220 or 440

Pitch 0.5 mm

Termination technology SMT

Data transfer rate 10 Gbps & 16 Gbps

Approvals UL, RoHS compliant

Applications

COM Express® for 5 mm & 8 mm distance Core Express®

COM → Express®

- Intermatability with other manufacturers
- Applications up to 16 Gbps and more possible
- Robust connector design
- Packed in tape & reel or tray





Flexibility for HighSpeed Board-to-Board

Key Features

Types Receptacle

Plug 5 mm

Plug 8 mm

Number of contacts 40, 80, 120, 160

Pitch 0.5 mm

Termination technology SMT

Data transfer rate 10 Gbps


Approvals UL, RoHS compliant

Applications

HighSpeed board-to-board 5 mm & 8 mm board-to-board distance Computer on Module (COM) 16 Gbps optional

- Applications up to 16 Gbps and more
- Individual number of contacts possible
- Robust connector design
- Packed in tape & reel or tray





One27®

1.27 mm SMT for Board-to-Board

Key Features

Types see overview

Pitch 1.27 mm

Termination technology SMT

Durability 500 mating cycles

Operational current max. 1.4 A at 20°C (50 pins)

Approvals UL, RoHS compliant

Applications

Board-to-board from 8 mm up to 13.8 mm
Parallel and perpendicular connection
IDC link with ribbon cable

- Versatile through different types and contact numbers
- Small through dense pitch
- Robust through high quality contact design, SMTfixing, anti-twist protection, insertion chamfers








Overview One27				
Туре		Height	Number of pins	Mating configuration
The state of the s	Male low-profile	1.75 mm	12 80	Parallel Perpendicular Cable
A. C. C. C.	Male mid-profile	3.25 mm	12 80	Parallel Perpendicular Cable
	Male angled		12 80	Horizontal Perpendicular Cable
Towns.	Female low-profile	6.25 mm	12 80	Parallel Perpendicular
- Trend	Female mid-profile	9.05 mm	12 80	Parallel Perpendicular
The state of	Female angled		12 80	Horizontal Perpendicular
	Female IDC		12 80	Cable
	Female IDC pre-assembled with cable		12 80	Cable





DIN 41612

High Variety - Reliable - Well-proven

Key Features

Types See overview

Durability 500, 400 or

50 mating cycles

Operational current 1.5 A to 15 A at 20°C

Approvals UL, RoHS compliant, NFF

Termination technology Press-fit, solder, THR


Applications

Backplane - daughtercards, 19-inch technology (VME) Board-to-board or horizontal High current



- Reliable and proven connector system
- Special contact arrangements possible, even for low quantities
- Pre-mating and late-mating contacts possible
- Different contact lengths available
- Accessories: Shroud, Board Lock, Coding Keys
- Switching connetor for daisy-chaining





Overview of ept's DIN 41612

Туре	Pitch (mm)	max. Number of Contacts	Termination Technology
B, B/2, B/3	2.54	64 / 32 / 20	press-fit, solder, THR, Wire Wrap
C, C/2, C/3	2.54	96 / 48 / 30	press-fit, solder, THR, Wire Wrap
IDC (B/C)	2.54	64 / 96	IDC
Q, Q/2	2.54	64 / 32	solder
R, R/2, R/3	2.54	96 / 48 / 30	press-fit, solder, THR, Wire Wrap
M, M/2, M/3	2.54	78 / 30 / 12	press-fit, solder
D	5.08	32	press-fit, solder, Wire Wrap
E	5.08	48	press-fit, solder, Wire Wrap
F, F low	5.08	48	press-fit, solder, THR, Wire Wrap
G, G low	5.08	64	press-fit, solder, Wire Wrap
H11, H11 low	5.08	11	solder, faston
H15, H15 low	5.08	15	solder, faston
H7/F24	5.08	7+24	solder
VME 64x	2.54	160	press-fit





EC.8 0.8 mm SMT - Edge Card Connector

Key Features

Types see overview

Pitch 0.8 mm

Termination technology SMT

Data transfer rate up to 28 Gbps

Durability 500 mating cycles

Operational current 3,2A @ 20°C (8 of 140 pins)

1,35A @ 20°C (140 pins)

Approvals UL, RoHS compliant

Applications

HighSpeed Edge Card Connection

- Versatile pin count variations
- Compact pitch design
- Anti-twist safeguard for pin counts 60 to 200
- HighSpeed transfer rates up to 28 Gbps






Overview EC.8				
Туре		Height Number of pins		Mating configuration
	Direct Connector (without key)	2.05 mm	20 60	Perpendicular Edgecard
	Direct Connector (with key)	2.05 mm	60 200	Perpendicular Edgecard







flexilink board-to-board Solid and Permanent Connection in Press-fit

Key Features

Types Straight, permanent

connection with 1 to 3 rows

Stack height 5 - 25 mm

Number of contacts 2 - 90

Pitch 2.54 mm

Termination technology Press-fit


Approvals UL, RoHS compliant

Applications

Machine tools, agricultural engineering, automotive, intralogistics, crane technology, propulsion technology

- Reliable mechanical and electrical connection
- Space & cost saving, replaces spacer
- Single-component connection
- Individual board-to-board distances possible
- 11A operational current per pin
- Press-fit zone with Tcom press®





flexilink_{jumper} Reliable, Small and Easy for LED and more

Key Features

Types Permanent

Number of contacts bridges 2 - 15

Pitch 2 mm or 4 mm

Termination technology Press-fit

Operational current 11 A at 20°C (5 contact

bridges) per pin

Approvals UL, RoHS compliant

Applications

Horizontal PCB connection

LED

PCB chaining

- Small footprint design, height of only 2 mm
- Solid mechanical and electrical connection
- Cost saving through single-component connection
- Easy processing without soldering
- Individual pin configuration possible







VarPol

High-quality Pin Headers and Socket Strips

Key Features

Types pin header Straight & angled,

1 and 2 rows

Types socket connector Straight, 1 and 2 rows

Number of contacts 2 - 108

Pitch 2.54 mm and 2 mm

Termination technology Press-fit and solder
Termination lengths 3.4 mm - 25 mm


Approvals UL, RoHS compliant

Applications

Board-to-board from 11.45 mm to 35.45 mm distance No soldering required

- Wide range of termination lengths available
- Different performance levels:
 50 and 200 mating cycles
- Gapless arrangement in a continuos row
- Easy and cost saving processing
- Press-fit zone with Tcom press®







PC/104, PC/104-Plus

Highest Quality for Established Form Factor

Key Features

Types Female connector straight,

2 and 4 rows

Number of contacts 40, 60, 64, 120

Pitch 2.54 mm and 2 mm

Termination technology Press-fit and solder

Approvals UL, RoHS compliant

Applications

PC/104 and PC/104 Plus

Board-to-board distances 15.24 and 22 mm



- Combination with VarPol pin headers for board-toboard applications from 11.45 mm thru 35.45 mm
- Different performance levels:
 50 and 200 mating cycles
- Individual contact number possible
- Shrouds as accessory available







Advanced TCA®

HighSpeed Signal and Power Connectors

Key Features

Types Power Angled Male and

straight Female connector,

8 power and

22 / 26 signal contacts,16 A operational current

Types Signal AMC B+ edge card connector

170 contacts, pitch 0.75 mm,

12.5 Gbit/s

Termination technology Press-fit

Approvals UL, RoHS compliant

Applications

AdvancedTCA, power supplies Mezzanine high-speed



- Meets the requirements of PICMG
- con:card+ quality seal
- Stamped press-fit zone with Tcom press®
- Cost optimized design







Micro TCA®

Power Connectors

Key Features

Types Power Angled power module &

straight backplane connector,

24 power and72 signal contacts,

12 A operational current

Termination technology Press-fit

Approvals UL, RoHS compliant

Applications

MicroTCA, power supplies



Characteristics

• Meets the requirements of PICMG









hm2.0

Hardmetric 2 mm for Backplane Systems

Key Features

Types Male connector straight,

Female connector angled, each with 5 and 8 rows

Types acc to standard A, B25, B22, B19, AB25,

AB22, AB19, C, D, E, DE, F, L,

M, N

Number of contacts 55 - 250

Pitch 2 mm

Termination technology Press-fit

Data transfer rate Up to 3 Gbit/s

Approvals UL, RoHS compliant

Applications

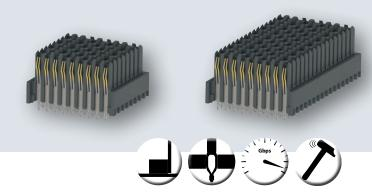
CompactPCI (19-inch technology)

Backplane - daughtercard

CompactPCI®

- Broad variety
- Available with or without shielding
- Accessories: Shrouds, coloured Coding Keys
- Special contact arrangements possible, even for low quantities
- Tested acc to IEC 61076-4-101





Velox[®]

High-Speed Backplane Connectors for VPX

Key Features

Types Female connector straight

Types acc to standard 8-left, center, 16-right, 16-left

Number of contacts 72 and 144

Pitch 1.8 mm

Termination technology Press-fit

Data transfer rate 10 Gbps

Approvals UL, RoHS compliant

Applications

VPX (VITA46)

Backplane high-speed





Characteristics

- Tested acc. to VITA 46, and for intermatability with other manufacturers
- Special contact arrangements possible, even for low quantities
- Reliable dual beam contacts



Accessories: Guidings











Power Supplies

Power Terminals in Press-fit

Key Features

Types power terminals With screw or faston

connection, 2 rows

Pitch 5.08 mm

Termination technology Press-fit

Operational current 15 A to 45 A at 20°C

Approvals RoHS compliant

Applications

Power supply through screw connection or faston contact

- Easy connection of power supply lines
- Individual variation possible, such as angled or cranked terminations
- Easy processing through press-fit
- Accessories: Screws with thread M4 or M5





Assembly Machines & Tools

Precise and Individual Processing for Press-fit

Press-fit Machines

- Machine types: HKP16, HKP20, HKP35
- Press-in force from 16 kN to 35 kN.
- · With or without insertion force monitoring
- Individual configuration possible: pneumatic power disconnection, free moving XY-table, PC control unit, work table adjustable in height

Press-fit tools

- Upper tools for press-in
- · Support tools for stabilizing the PCB
- Tool change boards for efficient workflow

Applications

Press-fit process in mass production Samples and trial runs, repair

Characteristics

- Press-fit connectors, machines and tools from one source
- Experienced support from the very beginning through mass production
- Individual solutions: ergonomic, efficient
- Fully automated machines for high volume applications



In-house production of machines and tools



Customer Specific Connectors

Individually Designed and Produced from One Source

Products

- Male & female connectors in press-fit, solder, THR and SMT technology
- · Stamped blade & spring contacts, shieldings
- Overmolded and sealed (potted) connectors
- Cable connectors

We offer

- Experienced support in product developement
- Production of functional prototypes
- · Testing and qualification equipment
- Experienced tool design in-house
- In-house production of all manufacturing steps: stamping, reel-to-reel plating, molding, assembling

Your advantages with ept

- "One-Stop-Supplier" with over 45 years of experience
- Own tool shop
- Fully vertical integration in manufacturing
- Exceptional flexibility
- · Quick responsiveness
- · Cost efficient product and process design
- · Highest quality









www.ept.de

